



TECHNICAL FEATURES AND OPTIONS



Interchange ISO 5676



Sealing description Nitrile NBR

Material



Connection system

Single acting sleeve



Available sizes 3/8







Available threads BSP - METRIC



Up to 150 bar



Locking mechanism Locking Ball



Flow rate Up to 46 l/min



Temperature -20°C / +100°C



Valving style Flat face Non spill




Connection under pressure Connection: not allowed

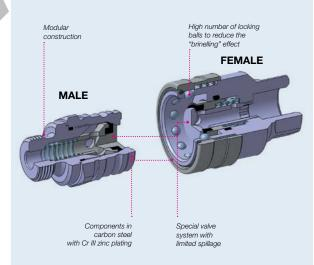
BENEFITS

- Minimal fluid spillage during disconnection, reducing fluid spillage to the environment.
- Minimal air inclusion during connection.
- Compact slim design.
- Simple to use.
- Metallic plug for female and plastic cap for male are included with the couplings.

HOW TO USE

- Before to connect, clean the mating surface of the couplings to avoid dirt inclusion in the circuit.
- To connect pull back the sleeve of the female coupling, align the female with the male coupling and push one into the other until both halves are fully connected and release the sleeve.
- To disconnect push back the sleeve of the female coupling, pull out the mating half.





MAIN APPLICATIONS







PERFORMANCES

	Size	Series/Size	Max. flow	suggested	Conne	Connect force		Disconnect force		
in	mm		I/min	gpm	N	lbf	N	lbf	ml	
3/8	6,3	IFR8	46	12,15	170	38,25	27	6,08	0,06	

Size	Series/Size		M	ting pressı	ire									
		Cou					male	Cou	pled	N	Male	Female		
	in	MPa	psi	MPa	psi	MPa	psi	MPa	psi	MPa	psi	MPa	psi	
3/8	IFR8	15	2175	15	2175	15	2175	60	8700	60	8700	30	4350	

^{*} Spillage is an indicative value of the fluid loss during disconnection (according to ISO norm test method).

Different possible configurations:

Female without plug available upon request. Different threads available upon request.

Temperature range:

Standard seal NBR (Nitrile): from -20 °C to +100 °C (from -4 °F to +212 °F). Please read carefully Instructions and warnings for proper selection of the products.

Tests:

The couplings have been tested at max. operating pressure for 100.000 impulses according to ISO norm test method.



A defect, a wrong choice or an improper use of products, can cause injury to persons, animals and objects.

Never connect or disconnect with dynamic pressure (e.g. pump on).

Do not use the coupling disconnected with high impulse pressure.

Do not couple-uncouple with flow and/or pressure in the circuit.

Do not couple-uncouple when the temperature inside of the circuit is higher than 80 °C (176 °F).

Check the maximum allowable working pressure of the port in use.

Make sure that the medium used is compatible with seal and material as indicated for each series.

In case of doubt please contact Stucchi Technical Support.

The interchangeability is mentioned under the assumption that the manufacturer of the considered products has not changed any dimension.

It is mandatory to carefully read and closely follow the instructions before selecting or using any Stucchi products.

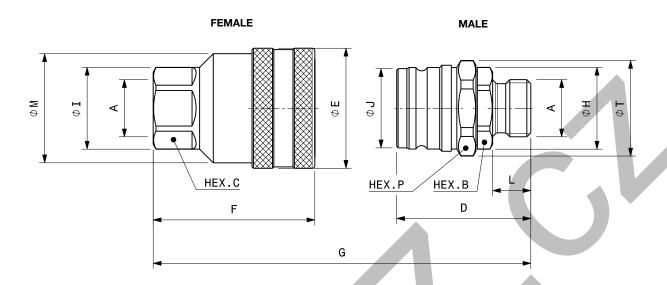
Always refer to the version uploaded in the Instructions and warning section of stucchigroup.com website for the latest release.

For specific, product-related, instructions, please contact Stucchi technical service.





OVERALL DIMENSIONS



Port description: FEMALE THREAD BSPP (ISO 1179-1) **FEMALE THREAD METRIC**

BODY	Descriptive Code	Item Code	IS0	PORT (A)	Overall Length	Length	Hex	Diameter	Diameter	Diameter
SIZE			DN		mm in	mm in	mm in	mm in	mm in	mm in
3/8"	F IFR8 3/8 BSP	Female 800200048	6,3	G3/8"	G G=F+D-15 G=F+D-0.59	F 56,2 2,21	C 27,0 1,06	M 40,0 1,57	I 30,0 1,18	E 44,0 1,73
3/8"	F IFR8 1/2 BSP	Female 800200050	6,3	G 1/2"	G G = F+D-15 G = F+D-0.59	F 59,2 2,33	C 27,0 1,06	M 40,0 1,57	I 30,0 1,18	E 44,0 1,73
3/8"	F IFR8 M18X1.5	Female 800212000	6,3	M18X1.5	G G = F+D-15 G = F+D-0.59	F 54,2 2,13	C 27,0 1,06	M 40,0 1,57	I 30,0 1,18	E 44,0 1,73

Descriptive Code	lte	m Code	We	ight		
			kg	lb		
F IFR8 3/8 BSP	Female	800200048	0,36	0,80		
F IFR8 1/2 BSP	Female	800200050	0,43	0,94		
F IFR8 M18X1.5	Female	800212000	0,36	0,80		

Port description: MALE THREAD BSP (DIN 3852-2 form A)
MALE THREAD METRIC L series 24° (ISO 8434-1 & DIN 2353)

BODY	Descriptive Code	Item Code	ISO	PORT (A)	Overall	Length		Length		Lengh			Hex			Hex		D	iameteı	r
SIZE			DN		mm	in		mm i	n	mm	in		mm	in		mm	in		mm	in
3/8"	M IFR8 1/2 BSP EXT Male	800200051	6,3	G 1/2"	G G = F+D-1	5 G = F+D-0.59	D	49,1 1,9	3 :	L 14,0	0,55	В	27,0	1,06	Р	32,0	1,26	Т	35,0	1,38
3/8"	M IFR8 L12 SCHOTT 23 Male	800210003	6,3	M18X1.5	G G = F+D-1	5 G = F+D-0.59	D	58,1 2,	29	L 23,0	0,91	В	27,0	1,06	Р	32,0	1,26	T	35,0	1,38
3/8"	M IFR8 L12 SCHOTT 30 Male	800210005	6,3	M18X1.5	G G = F+D-1	5 G = F+D-0.59	D	65,1 2,	6	L 30,0	1,18	В	27,0	1,06	Р	32,0	1,26	T	35,0	1,38
3/8"	M IFR8 M20X1,5 EXT Male	800215003	6,3	M20X1.5	G G = F+D-1	5 G = F+D-0.59	D	58,1 2,2	29 :	L 23,0	0,91	В	27,0	1,06	Р	32,0	1,26	T	35,0	1,38

Descriptive Code	Item Code		Diameter				Diamet	Weight		
				mm	in		mm	in	kg	lb
M IFR8 1/2 BSP EXT	Male 80	0200051	Н	30,0	1,18	J	29,0	1,14	0,19	0,42
M IFR8 L12 SCHOTT 23	Male 80	00210003	Н	30,0	1,18	J	29,0	1,14	0,19	0,43
M IFR8 L12 SCHOTT 30	Male 80	00210005	Н	30,0	1,18	J	29,9	1,18	0,20	0,45
M IFR8 M20X1,5 EXT	Male 80	0215003	Н	30,0	1,18	J	29,0	1,14	0,20	0,44

IFRSERIES





PROTECTIVE CAPS FOR IFR SERIES

Protective caps are always recommended to protect the couplings from damage, dirt inclusion, and will increase the product life. This is particularly important in agricultural applications where exposure to weather and aggregate materials are common.

Metallic plug for female and plastic cap for male are included with the IFR couplings.

- The plug for female coupling is in carbon steel Cr III zinc plated.
- The standard color of plastic cap for male coupling is Yellow.
- Temperature range: from -20°C to +100°C.

Plug for FEMALE coupling Carbon steel





		Protective Cap	
Body Size/Description		Part N	lumber
	Metalli	c plug for Female	Plastic cap for Male
3/8" IFR8	8	15701120	814901027



STUCCHI Quick Couplings Catalog - April 2021 - All right reserved.

Texts, data and illustrations mentioned in this catalogue may be changed by Stucchi at any time, without notice; always refer to the version uploaded on the English version of stucchigroup.com/en website for the latest release. In case of doubt, please contact Stucchi technical service.