#### = "Most Popular"

Regula	ator
R40	
Relieving	1

R



R40-0B-000

#### Features

Non-Relieving

- Balanced Valve Design
- Standard Self-Relieving
- Two 1/4 NPT / BSPT-Rc Gauge Ports Standard Can Be Used for Additional Outlet Ports
- · Piston Operated
- · High Flow Capacity



Flow Capacity\* 1-1/2, 2 1200 SCFM (566 dm<sup>3</sup>/s) Adjusting Range Pressure 0 to 125 PSIG (0 to 8.6 bar) 0 to 180 PSIG (0 to 12.4 bar) Maximum Supply Pressure 300 PSIG (20.7 bar) **Operating Temperature** 32° to 150°F (0° to 65.5°C) NPT / BSPP-G Port Size 1-1/2, 2 Gauge Port (2 ea.) NPT / BSPT-Rc 1/4

10.8 (4.9) Weight lb. (kg) Inlet pressure 100 PSIG (6.9 bar). Secondary pressure 85 PSIG (5.9 bar).

# Materials of Construction

Body	Zinc
Bonnet	Zinc
Piston	Zinc
Seals	Nitrile
Springs	Steel
Valve Assembly	Brass / Nitrile / Acetal

# 

Product rupture can cause serious injury. Do not connect regulator to bottled gas. Do not exceed maximum primary pressure rating.

#### CAUTION:

**REGULATOR PRESSURE ADJUSTMENT - The working** range of knob adjustment is designed to permit outlet pressures within their full range. Pressure adjustment beyond this range is also possible because the knob is not a limiting device. This is a common characteristic of most industrial regulators, and limiting devices may be obtained only by special design.

For best performance, regulated pressure should always be set by increasing the pressure up to the desired setting.

Models Inches (mm)	Α	В	С	D	E	F	G	н
Standard Unit	5.31	3.58	9.09	2.79	11.88	1.29	—	1.15
R40-XX-000	(135)	(91)	(230.8)	(71)	(302)	(33)		(29.2)
With Gauge (order separately)	5.31	3.58	9.09	2.79	11.88	1.29	4.02	1.15
R40-XX-XXX	(135)	(91)	(230.8)	(71)	(302)	(33)	(102)	(29.2)

# ٥ C É

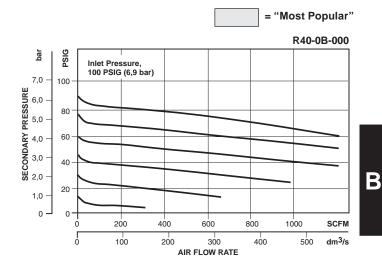
# Dimensions

**WILKERSON®** 

**Pneumatic Division** Richland, Michigan www.wilkersoncorp.com

# **Replacement Kits**

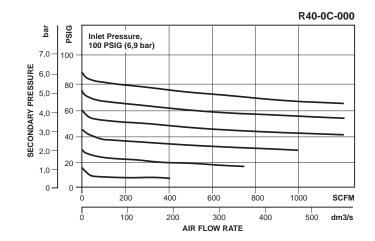
Piston Assembly – Non-relieving Relieving	
Spring, Regulating – 0 to 125 PSIG (0 to 8.6 bar) 0 to 180 PSIG (0 to 12.4 bar)	
Spring, Valve	RRP-95-024
Valve Assembly (Non-relieving) – Valve, Valve Spring	RRP-95-162
Valve Assembly (Self-relieving) – Valve, Valve Spring, Ret. Ring, O-rings	RRP-95-161



# Accessories

Gauge, Pressure – 0 to 160 PSIG (0 to 11 bar), 2" Dial Face,	
1/4 NPT, CBM	K4520N14160
0 to 300 PSIG (0 to 20 bar), 2" Dial Face, 1/4 NPT, CBM	K4520N14300
Wall Mounting Bracket, Gauge Port Adapter.	

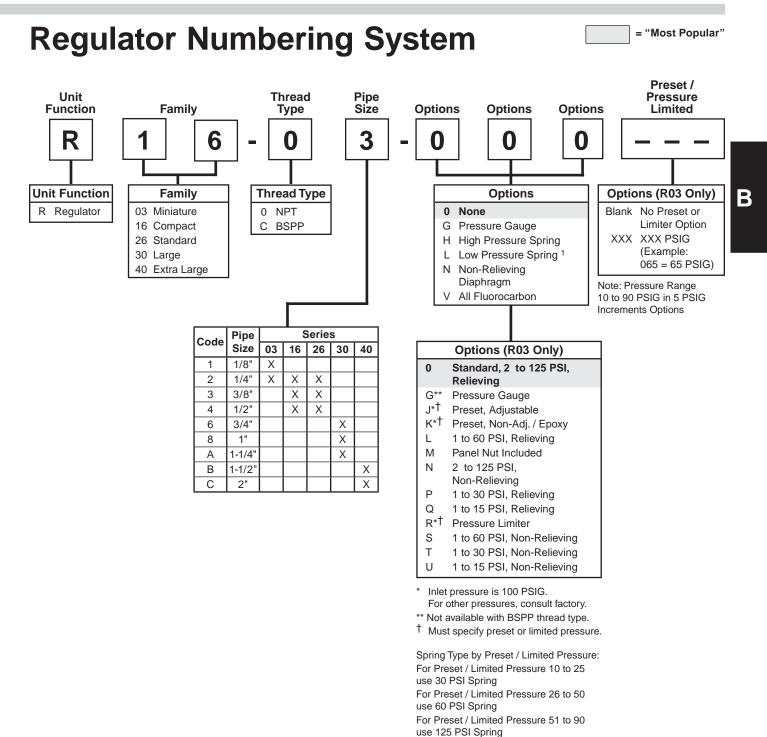
	0	0			
1/4 NPT		 	 	RRP-95-	590



### **Ordering Information**

Model Type	Port Size	Without Gauge 10 to 125 PSIG (0.7 to 8.6 bar)	High Pressure 10 to 180 PSIG (0.7 to 12.4 bar)	
Relieving	1-1/2	R40-0B-000	R40-0B-H00	
	2	R40-0C-000	R40-0C-H00	
Non-relieving	1-1/2	R40-0B-N00	R40-0B-HN0	
	2	R40-0C-N00	R40-0C-HN0	

Options - To order an option supplied with the unit model, add the appropriate coded suffix letter in the designated position of the model number.



<sup>1</sup> Not available on R30.

If more than one option is desired, arrange them in alphabetical order in positions 6, 7, and 8.

# **WILKERSON®**